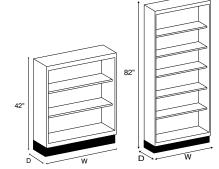
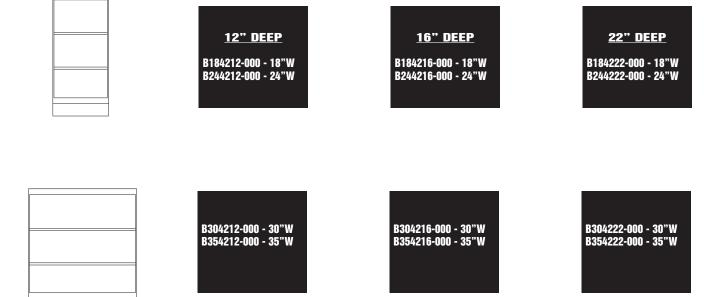
UTILITY SHELVING

Utility shelving units are available in heights of 42" and 82". 42" high units are provided with 3/4" black plastic laminate tops. Standard shelves are 3/4" hardwood plywood. 82" high units provided with four adjustable shelves and center shelf fixed. 42" high units provided with two adjustable shelves.

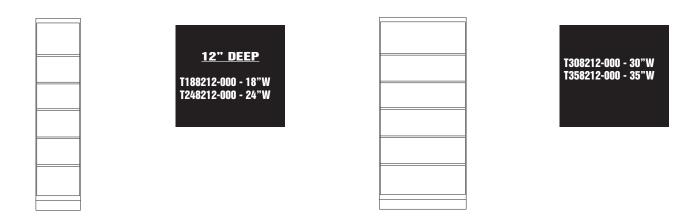
- 1" Heavy-duty hardwood plywood shelves may be specified at an additional cost.
- 1" Black corrosion resistant phenolic resin shelves may be specified at an additional cost.
- Raised lip shelves may be specified at an additional cost.
- All dimensions are nominal.

Two Shelf Units





Five Shelf Units



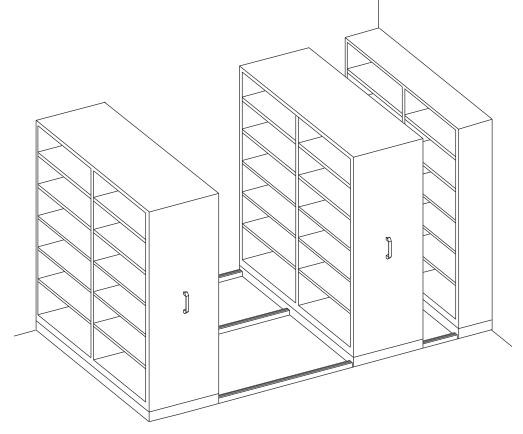
High Density Shelving

72460 - Single Face 30"Width X 12"Depth, Fixed 72470 - Single Face 35"Width X 12"Depth, Fixed

72465 ·	 Double 	Face	30"W	lidth 2	X	24"Dep	th,	Movable
72475 ·	· Double	Face	35"W	lidth 🛛	X	24"Dep	th,	Movable
72480 ·	· Double	Face	30"W	lidth 🛛	X	24"Dep	th,	Fixed
72490 ·	- Double	Face	35"W	/idth)	X	24"Dep	th,	Fixed

heldon's High Density Movable Shelving provides efficient storage for supplies and bulk items in the laboratory to maximize use of floor space. The shelving sections, mounted on a carriage system, roll-on (3) surface mounted metal tracks, eliminating the need to trench into the floor or build a platform to

> gain access over the track. The track and carriage system meet ADA Guidelines for Wheelchair Accessibility and incorporate a built-in, anti-tilt device meeting California Seismic codes.



- Features

- · Assembly height, including track & carriage, is approximately 81".
- Each unit provided with (5) shelves.
- Shelves adjustable on 1 1/4" centers using steel shelf pins.
- Shelves are 3/4" thick with 1/2" lip on front edge with standard finish.
- 3/4" thick Phenolic Resin shelves with 1/2" lip may be specified at an additional cost.